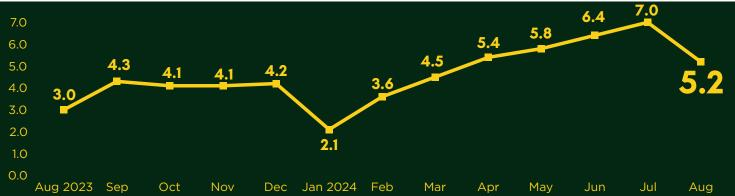


ZAMBOANGA SIBUGAY INFLATION AUGUST 2024

BAGONG PILIPINAS

FOR ALL INCOME HOUSEHOLDS (2018=100)



The **consumer price index or CPI** is a measure of change in the average retail prices of a fixed basket of commodities or goods and services commonly purchased by the households relative to a base year or base period.

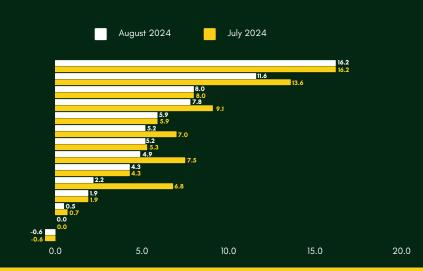
Inflation rate refers to the annual rate of change or the year-on-year change of the CPI expressed in percentage.

MAIN SOURCES OF DECELERATION

		flation Rate for August 2024	% Share to the Downtrend
1	ood and non-alcohol beverages	ic 4.9	69.8
2	Transport	2.2	19.8
3	Housing, water, electricity, gas and other fuels	7.8	8.7

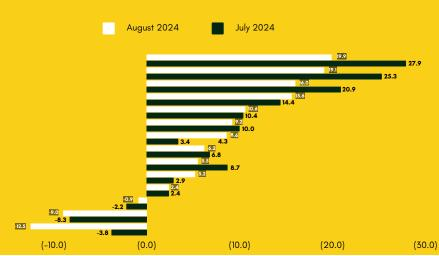
INFLATION RATES BY COMMODITY GROUP

Alcoholic Beverages and Tobacco
Recreation, Sport and Culture
Health
Housing, Water, Electricity, Gas, and Other Fuels
Restaurants and Accommodation Services
ALL ITEMS
Furnishings, Household Equipment and Routine Household Maintenance
Food and Non-Alcoholic Beverages
Personal Care and Miscellaneous Goods and Services
Transport
Education Services
Information and Communication
Financial Services
Clothing and Footwear



INFLATION RATES BY FOOD GROUP

Rice
Cereals
Cereals and cereal products
Corn
Ready-made food and other products n.e.c
Vegetables, tubers, plantains, cooking bananas and pulses
Milk, other dairy products and eggs
Fruits and nuts
Food
Meat and other parts of slaughtered land animals
Flour, Bread and other bakery products, pasta products and other cereals
Oils and fats
Sugar, confectionery and desserts
Fish and other seafood
(-20.0)



il, www. psa.gov.ph





Reference No.: 2483-IG19 Date of Release: 07 September 2024