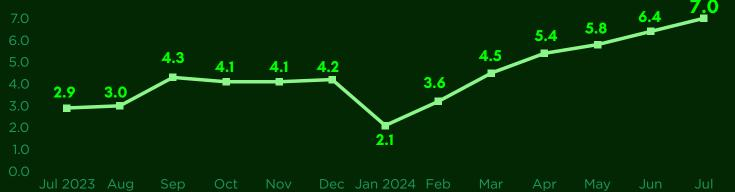


Zamboanga Sibugay Inflation JULY 2024

OR ALL INCOME HOUSEHOLDS (2018=100)





The **consumer price index or CPI** is a measure of change in the average retail prices of a fixed basket of commodities or goods and services commonly purchased by the households relative to a base year or base period.

Inflation rate refers to the annual rate of change or the year-on-year change of the CPI expressed in percentage.

MAIN SOURCES OF ACCELERATION

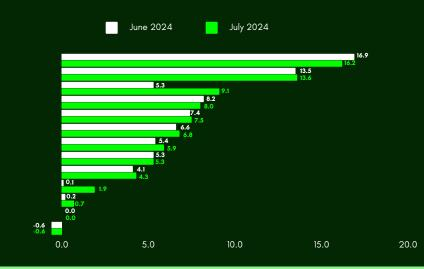
	Inflation Rate for July 2024	% Share to the Uptrend
Housing, water, electricity, gas, ar other fuels	nd 9.1	75.0
Restaurants and accommodation services		9.3
Food and non- alcoholic beverage	es 7.5	7.9

INFLATION RATES BY COMMODITY GROUP

ALCOHOLIC BEVERAGES AND TOBACCO
RECREATION, SPORT AND CULTURE
HOUSING, WATER, ELECTRICITY, GAS AND OTHER FUELS
HEALTH
FOOD AND NON-ALCOHOLIC BEVERAGES
TRANSPORT
RESTAURANTS AND ACCOMMODATION SERVICES
FURNISHINGS, HOUSEHOLD EQUIPMENT AND ROUTINE HOUSEHOLD MAINTENANCE
PERSONAL CARE, AND MISCELLANEOUS GOODS AND SERVICES
EDUCATION SERVICES
INFORMATION AND COMMUNICATION
FINANCIAL SERVICES

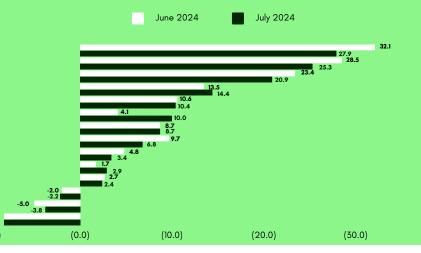
CLOTHING AND FOOTWEAR

-5.0



INFLATION RATES BY FOOD GROUP

Rice
Cereals
Cereals and cereal products
Corn
Ready-made food and other food products n.e.c.
Vegetables, tubers, plantains, cooking bananas and pulses
FOOD
Fruits and nuts
Milk, other dairy products and eggs
Meat and other parts of slaughtered land animals
Flour, Bread and Other Bakery Products, Pasta Products, and Other Cereals
Oils and fats
Fish and other seafood
Sugar, confectionery and desserts
-8.3
(-10.0)



Reference No.: 2483-IG17 Date of Release: 07 August 2024

Sucgang Ave., Poblacion, Ipil, Zamboanga Sibugay





